

## Kwame Ampong, Malinda Thilakarathna, Guillermo H. Ramirez, Yamily Zavala, Randy Spence, Dean Spaner, Sandeep Nain, Khalil Ahmed, Devin Zenchyson-Smith and Linda Gorim

Department of Agricultural, Food and Nutritional Science, University of Alberta, Edmonton, AB, Canada

# Background

#### **Current Trends:**

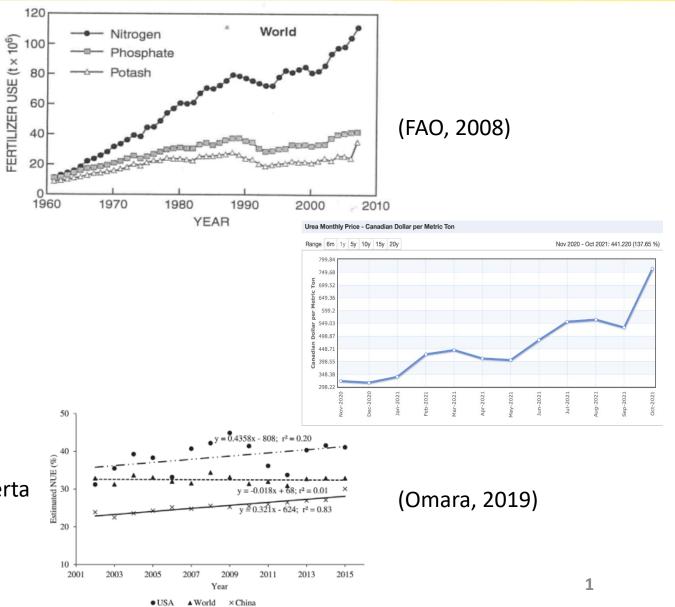
- Increase in food production
- Increase Nitrogen (N) fertilizer use

#### **Current Challenges:**

- Soil acidification due to inorganic fertilizer use
- Poor soil conditions due to unsustainable crop rotation practices
- Low NUE (Nutrient Use Efficiency) due to:
  - Soil erosion, volatilization, nitrification and leaching of nitrate

#### Humalite in the Agriculture Space:

- Product has been purchased locally and applied by Alberta farmers
- Unlike pure Humid acids, humalite has limited data to support its role in agriculture



### Various Mechanisms to Improve Nutrient Use Efficiency:

- Agronomic strategies, biological and synthetic N nitrification inhibitors, molecular techniques, use of humic acid (HA)
  - Humic acids are produced from organic and synthetic sources eg. humalite, lignite, peat etc.

### **Functions of Humic Acid**

- Improve soil biological, chemical and physical activities
- Binds nutrients in the soil
- Increase plant nutrient uptake
- Improve soil nutrient availability, fertilizer use efficiency, root and shoot growth, and yield

# Background

### What is Humalite?

- Humalite is naturally oxidized coal-like material
- Found in high deposits in Alberta
- Contains high soluble carbon

Texture	HA	Р	Κ	Mg	Са	Fe	Zn	Mn	Cu	Мо	Ni
	(%)	g kg-1 soil				mg kg⁻¹ soil					
Fine	61	0.3	5.9	6.6	55	2120	74	305	21	17	29
Coarse	64	0.3	6.0	7.0	76	2560	73	418	27	17	33



Sample of humalite

# BALBERTA Objective of the Study

# **Objective** –

# Evaluate application of humalite and urea fertilizer on wheat agronomic parameters and soil health

# ALBERTA

## **Materials and Methods**

The first experiment was carried out with wheat in May 2021.

### Sites:

- St. Albert (University of Alberta) (*black and loamy soil*)
- Gateway Research Organisation (GRO) (grey and loamy soil)
- Battle River Research Group (BRRG) (*black and loamy soil*)
- Chinook Applied Research Association (CARA) (Oyen) (*brown soil*)

### Urea Rates: (main plot)

- No urea
- Half recommended (based on soil test)
- Full recommended (based on soil test)

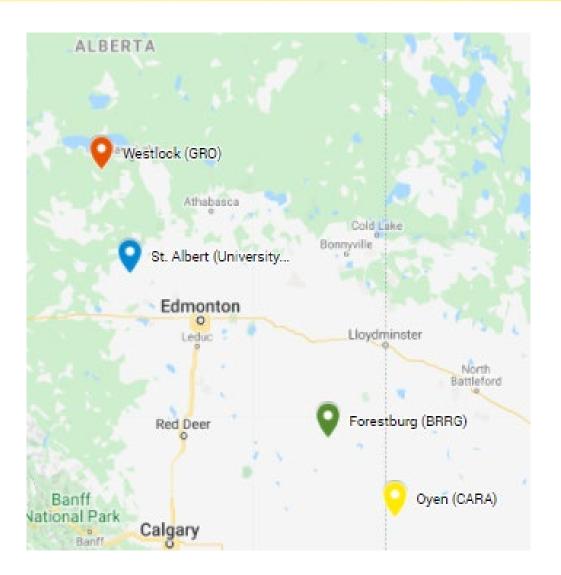
### Humalite Rates: (subplot)

• 0, 100, 200, 400 and 800 lbs/ac

Experimental design: split plot in a randomized complete block design with four replicates

Seeding: May, 2021

Harvesting: September, 2021



## Effect of Humalite on Wheat Agronomic Parameters

Humalite			Number of	1000 seed		
level	Height		grains per	weight	Yield	Protein
(lbs ha-1)	(cm)	SPAD	head	(g)	(Kg ha⁻¹)	(%)
St. Albert						
0	64.0 ±1.2	45.8 ±0.9	335 ±7ª	35.4 ±0.6	2979 ±163	13.6 ±0.7
100	63.8 ±1.0	46.1 ±0.8	334 ±11ª	35.3 ±0.5	3167 ±148	14.5 ±0.6
200	65.6 ±0.9	47.0 ±1.0	309 ±7 <sup>b</sup>	34.9 ±0.5	3022 ±168	14.3 ±0.7
400	63.2 ±1.0	46.5 ±0.7	311 ±4 <sup>b</sup>	35.2 ±0.5	3033 ±138	14.3 ±0.7
800	63.9 ±1.5	45.5 ±0.5	311 ±8 <sup>b</sup>	34.2 ±0.5	3002 ±155	14.1 ±0.7
BRRG						
0	61.5 ±1.3	NA	NA	33.5 ±0.7	3429 ±149	16.6±0.2 <sup>ab</sup>
100	62.8 ±1.4	NA	NA	33.1 ±0.5	3409 ±167	16.6±0.2 <sup>ab</sup>
200	61.9 ±1.5	NA	NA	33.5 ±0.4	3508 ±229	16.3 ±0.2 <sup>b</sup>
400	61.9 ±1.0	NA	NA	33.1 ±0.4	3152 ±170	16.9 ±0.2ª
800	60.6 ±1.1	NA	NA	33.2 ±0.5	3463 ±194	16.9 ±0.1ª
GRO						
0	59.3 ±0.7	48.1 ±0.5	216 ±10	37.8 ±0.3	2535 ±131	17.9 ±0.2
100	59.5 ±0.8	47.8 ±0.5	219 ±8	37.8 ±0.5	2635 ±85	17.9 ±0.2
200	58.9 ±0.9	46.9 ±0.3	223 ±11	37.5 ±0.5	2490 ±124	17.9 ±0.2
400	58.5 ±0.9	47.6 ±0.5	212 ±12	37.8 ±0.3	2501 ±95	17.9 ±0.1
800	58.3 ±1.1	47.5 ±0.4	206 ±12	37.0 ±0.5	2549 ±109	17.8 ±0.2
CARA	50 0 +1 1	E2 0 +0 0		22.2.40.0	1600 +150	16540.0
0	58.2 ±1.1	53.9 ±0.9	NA	23.2 ±0.8	1609 ±150	16.5 ±0.8
100	56.9 ±1.2	53.2 ±1.1	NA	22.7 ±0.5	1603 ±126	17.0 ±0.7
200	60.0 ±1.7	53.4 ±1.0	NA	24.4 ±0.5	1970 ±193	16.1 ±0.8
400	57.6 ±1.5	54.7 ±0.8	NA	23.0 ±1.0	1537 ±157	16.9 ±0.7
800	56.9 ±1.2	54.1 ±0.9	NA olumn with the sa	24.4 ±0.9	1814 ±123	16.2 ±0.7

Note: Values within each section in the same column with the same letter are not different at p < 0.05

#### **Results:**

- At St. Albert and GRO sites humalite application at 100 lbs/ha saw the highest yields of wheat
- At BRRG and CARA sites, application of humalite at 200 lbs/ha saw the highest yields of wheat
- Application of humalite at 100 lbs/ha saw the highest protein percentage

#### Summary:

- Humalite application at lower rates (100-200 lbs/ha) results in higher wheat yields and increased protein content
- Alone, humalite application under all soil conditions resulted in significant increases in wheat yield further proving humalite's efficacy

## Interaction Effect of Urea and Humalite on Wheat Agronomic Parameters

Urea	Humalite level	Yield	Protein	Yield	Protein	Yield	Protein	Yield	Protein
	(lbs ha <sup>-1</sup> )		(%)	(Kg ha <sup>-1</sup> )	(%)		(%)		(%)
level		(Kg ha <sup>-1</sup> )				(Kg ha <sup>-1</sup> )		(Kg ha <sup>-1</sup> )	
-		St. Albert		BRRG		GRO		CARA	
Zero	0	2393 ±85	10.8 ±0.2	3257 ±116 <sup>de</sup>	16.3 ±0.4	2692 ±94 <sup>ab</sup>	17.5 ±0.1	1810 ±318	13.5 ±1.0
Zero	100	2737 ±212	12.7 ±0.9	3432 ±31 <sup>cde</sup>	16.0 ±0.5	2679 ±88 <sup>abc</sup>	17.3 ±0.3	1889 ±358	14.4 ±1.3
Zero	200	2755 ±250	13.2 ±1.8	3165 ±108 <sup>de</sup>	15.5 ±0.3	2418 ±66 <sup>defg</sup>	17.3 ±0.3	1817 ±95	13.8 ±0.5
Zero	400	2636 ±182	11.9 ±1.0	2420 ±127 <sup>f</sup>	16.6 ±0.6	2371 ±72 <sup>fg</sup>	17.5 ±0.2	1587 ±322	15.4 ±1.0
Zero	800	2415 ±190	12.3 ±1.1	2890 ±125 <sup>ef</sup>	16.7 ±0.3	2336 ±137 <sup>fg</sup>	17.1 ±0.3	1571 ±181	14.2 ±1.1
Half	0	3080 ±92	13.7 ±1.2	3312 ±157 <sup>cde</sup>	16.8 ±0.4	2174 ±132 <sup>g</sup>	18.0 ±0.3	1180 ±97	18.1 ±0.8
Half	100	3277 ±132	14.7 ±0.9	3861 ±316 <sup>abc</sup>	16.8 ±0.1	2458 ±13 <sup>bcdef</sup>	18.1 ±0.2	1338 ±123	17.3 ±0.3
Half	200	2741 ±101	14.1 ±0.7	4397 ±87 <sup>a</sup>	16.4 ±0.3	2626 ±145 <sup>abcde</sup>	18.1 ±0.3	1972 ±246	16.9 ±1.3
Half	400	3266 ±238	14.6 ±0.8	3403 ±68 <sup>cde</sup>	17.1 ±0.5	2654 ±108 <sup>abc</sup>	18.0 ±0.4	1531 ±326	17.1 ±1.5
Half	800	3149 ±111	14.5 ±1.1	3427 ±213 <sup>cde</sup>	17.1 ±0.1	2643 ±135 <sup>abcd</sup>	18.1 ±0.1	2031 ±191	16.8 ±1.1
Full	0	3463 ±94	15.5 ±0.5	3719 ±403 <sup>bcd</sup>	16.9 ±0.1	2737 +283ª	18.4 ±0.2	1886 ±219	18.0 ±0.4
Full	100	3486 +226	16.1 ±0.6	2939 ±116 <sup>ef</sup>	16.9 ±0.3	2767 ±229 <sup>a</sup>	18.3 ±0.1	1588 ±100	18.8 ±0.6
Full	200	3660 ±23	15.7 ±0.5	2876 ±125 <sup>ef</sup>	17.0 ±0.1	2409 ±328 <sup>efg</sup>	18.2 ±0.1	2120 ±597	18.2 ±1.2
Full	400	3253 ±41	16.3 ±0.9	3633 ±145 <sup>bcd</sup>	17.0 ±0.3	2445 ±234 <sup>cdef</sup>	18.2 ±0.1	1476 ±231	18.6 ±0.3
Full	800	3445 ±170	15.6 ±0.8	4073 ±344 <sup>ab</sup>	16.8 ±0.1	2636 ±300 <sup>abcde</sup>	18.2 ±0.1	1833 ±227	17.8 ±0.9
	Mean	3050	14.1	3387	16.7	2536	17.9	1709	16.6

Note: Values within the same column with the same letter are not different at p < 0.05.

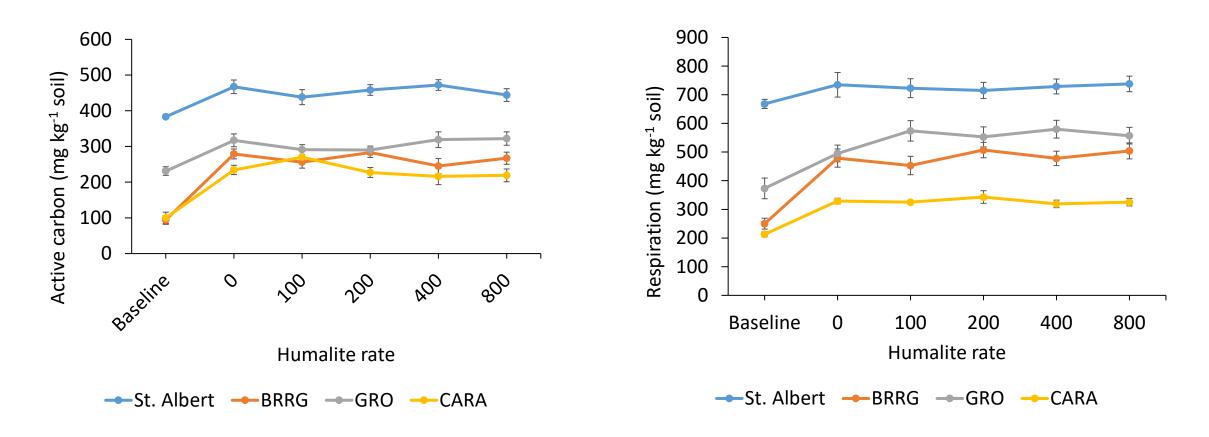
#### **Results:**

- When full recommended urea was applied with 200 lbs/ha of humalite, wheat yields saw that highest significant increase from full urea application and 0 lbs/ha of humalite at the St. Albert and CARA sites
- When full recommended urea was applied with 400 lbs/ha of humalite, wheat protein content saw the highest significant increase from full urea application and 0 lbs/ha of humalite at the St. Albert and CARA sites
- When half recommended urea was applied with 200 lbs/ha of humalite, wheat yields at the BRRG site say the highest significant increase
- When half recommended urea was applied with 400 and 800 lbs/ha of humalite, wheat protein content at the BRRG site saw the highest significant increase

#### Summary:

- In prolonged saturated soils humalite application at 200 lbs/ha and half recommended urea levels showed significant increases in wheat yields, effectively showing humalite's role in improving soil physical, chemical and biological properties
- Even with full urea levels, humalite additions from 100 400 lbs/ha saw significant increases in wheat yields and protein content showing humalite's role in increasing soil productivity and nutrient capturing
- Humalite interactions with humalite has proven to significantly increase wheat yield and protein content for all soils
  - An exception is found at the GRO site (grey and loamy soil) where full urea and 0 lbs/ha of humalite showed the highest protein content
- Humalite's incorporation with urea has indicated positive interactions in amplifying wheat agronomic parameters

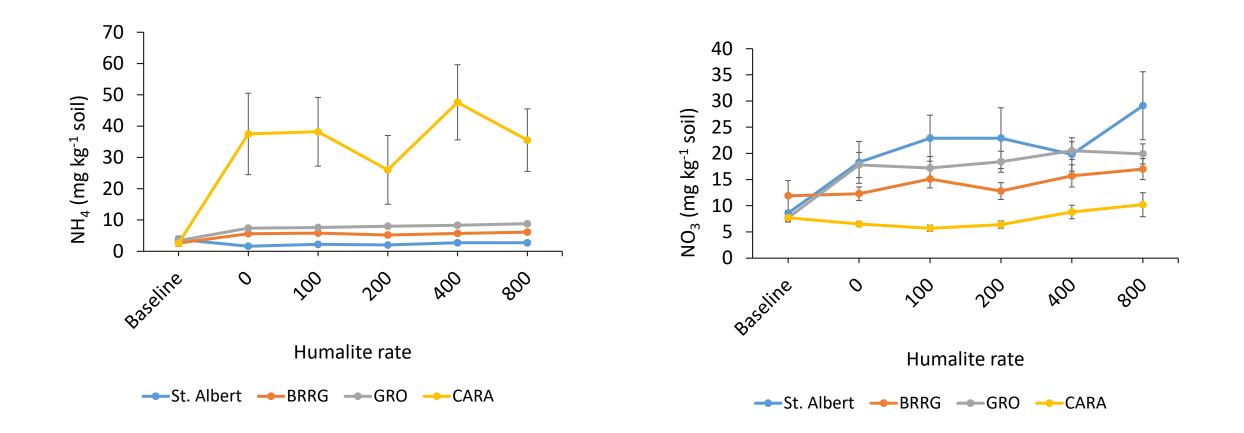
## Effect of humalite on soil active carbon and respiration



#### **Results:**

- Humalite addition at 100 lbs/ha saw the highest rates of active carbon and respiration for lower quality soils (grey and brown)
- Humalite addition at rates from 100 to 400 lbs/ha saw an increase in respiration for lower quality (grey) soils and higher quality (black)

## Effect of humalite on soil ammonium and nitrate



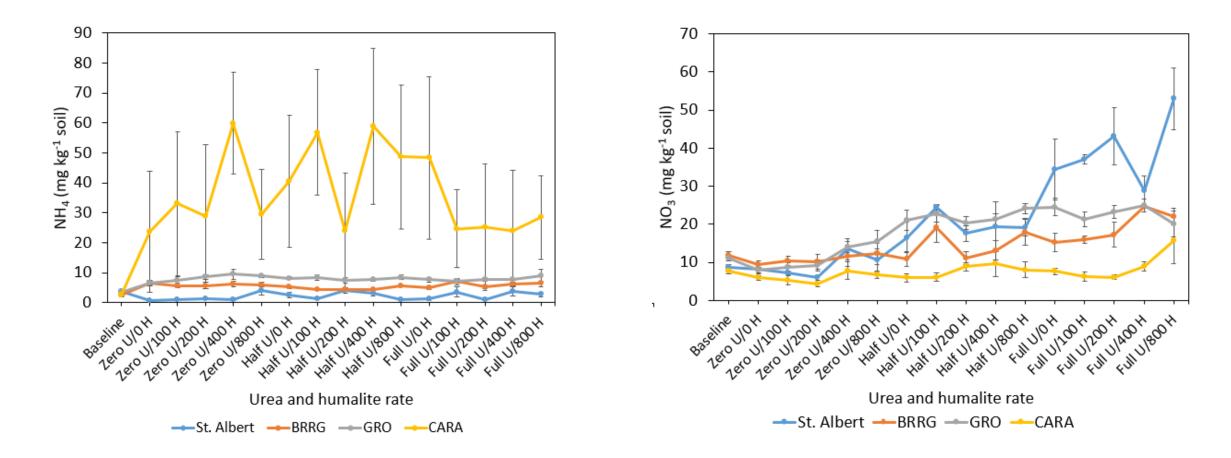
#### **Results:**

RS

OF

- Humalite addition increased soil nitrates for all soil types
- Humalite addition increased soil ammonium for brown soils

## Interaction effect of urea and humalite on soil ammonium and nitrate



#### **Results:**

RS

- Humalite addition with urea increased soil nitrates for all soil types at full urea and 400/800 lbs/ha of urea
- Humalite addition with urea increased soil ammonium for brown soils

Nardi, Serenella, Ertani, A., & Francioso, O. (2017). Soil–root cross-talking: The role of humic substances. *Journal of Plant Nutrition and Soil Science*, *180*(1), 5–13.

- Nardi, S., Schiavon, M., and Francioso, O. (2021). Chemical structure and biological activity of humic substances define their role as plant growth promoters. *Molecules* 26. doi:10.3390/molecules26082256.
- Omara, P., Aula, L., Oyebiyi, F., & Raun, W. R. (2019). World Cereal Nitrogen Use Efficiency Trends: Review and Current Knowledge. *Agrosystems, Geosciences and Environment, 2*(1), 1–8. https://doi.org/10.2134/age2018.10.0045
- Rose, M. T., Patti, A. F., Little, K. R., Brown, A. L., Jackson, W. R., & Cavagnaro, T. R. (2014). A meta-analysis and review of plant-growth response to humic substances: Practical implications for agriculture. In *Advances in Agronomy* (Vol. 124, Issue January 2014).
- Sible, C. N., Seebauer, J. R., & Below, F. E. (2021). Plant biostimulants: A categorical review, their implications for row crop production, and relation to soil health indicators. *Agronomy*, *11*(7).